An Epic journey to the WinPath of least resistance and beyond...

Electronic requesting and reporting of Fetal RHD screening tests

H. Thom¹, H. Clarke², E. Copperwaite³, T. Mault³, J. Sleightholme⁴, S. Tarrant⁵, A. Poles⁵, G. Cavanagh⁵, E. Rutherford⁵, J. Sault⁶, C. Elliott⁵, M. Sall¹, L. Sherliker¹, L. Hontoria Del Hoyo⁵

¹ Transfusion 2024, NHSBT, ² University Hospitals of Derby and Burton NHS Foundation Trust, ³ Manchester University NHS Foundation Trust, ⁴ Sherwood Forest NHS Foundation Trust, ⁵ Molecular Diagnostics, NHSBT, ⁶ Clinical Services Product Centre, NHSBT

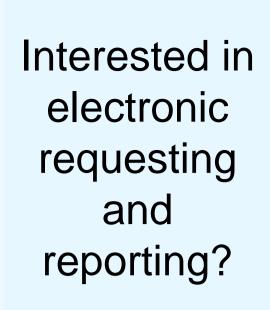
Introduction

ğ

In 2016, NICE recommended high-throughput non-invasive prenatal testing for fetal RHD genotype in pregnant women to prevent unnecessary administration of anti-D prophylaxis^{1,2}



Electronic-requesting and reporting of fetal RHD









In response, NHS Blood and Transplant (NHSBT) introduced fetal *RHD* screening³, with a paper-based referral process



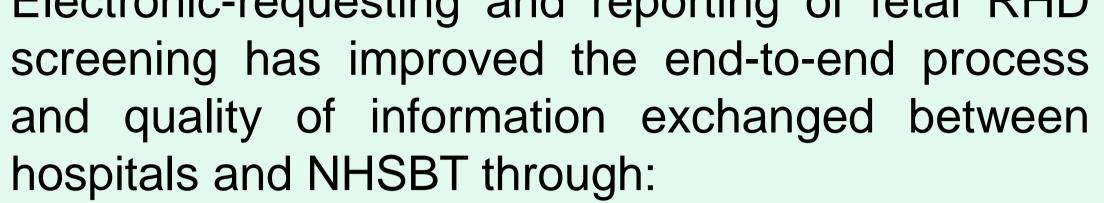
This is time consuming and transcription errors can occur at booking in or result entry, leading to sample rejections/re-bleeds, and delayed/incorrect results

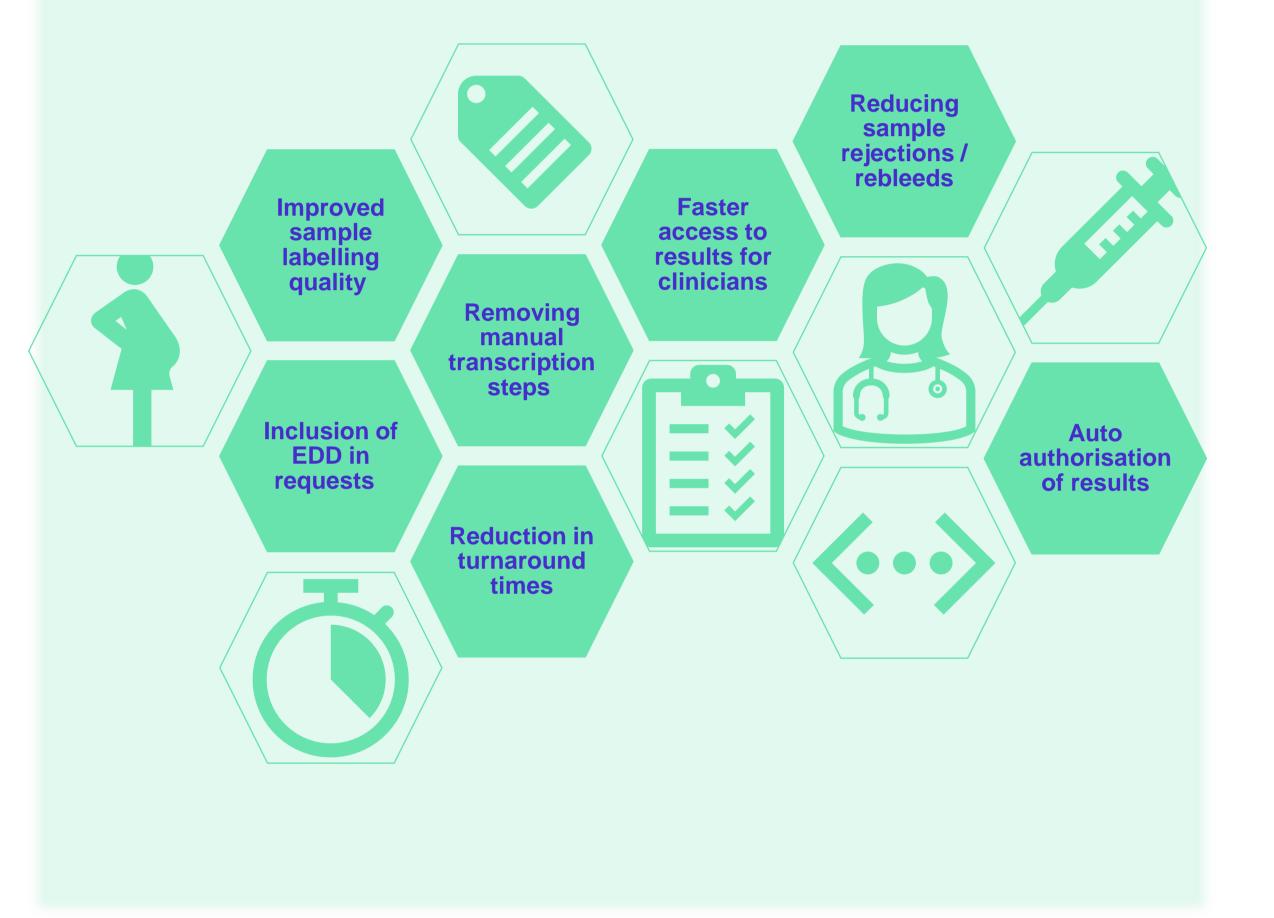


This can pose a significant risk to patient safety from inappropriate use of anti-D prophylaxis



Transfusion 2024 outlined key priorities for clinical and laboratory transfusion practice to enable safe patient care, with an objective for NHSBT to implement electronic-requesting and reporting⁴







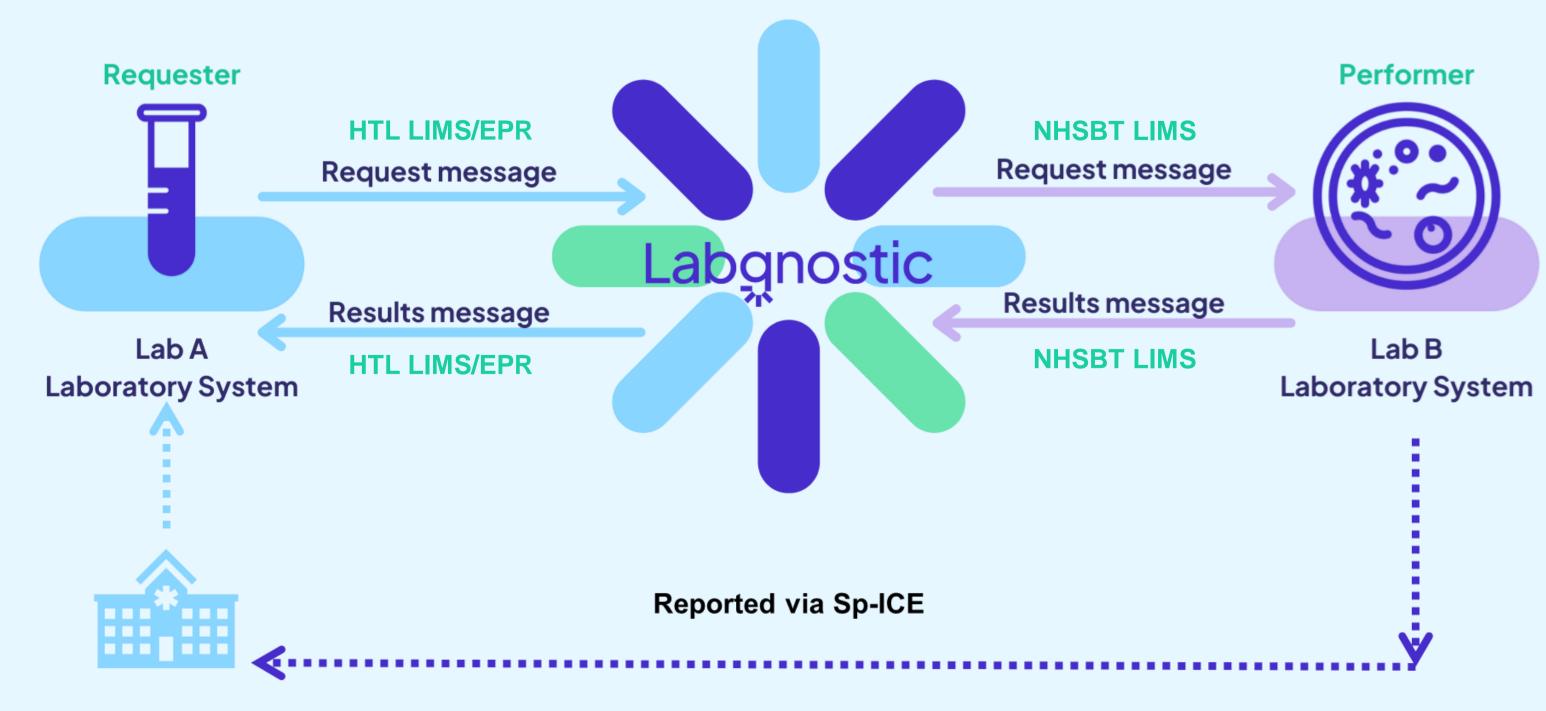
Methods

NHSBT requested volunteers to pilot electronicrequesting and reporting of fetal RHD screening

Require patient identifiable information, test request and estimated date of delivery (EDD) in the yyyy/mm/dd format

Results are then transferred electronically into the hospital LIMS (results are still reported via Sp-ICE)

These exchanges could not be made directly to or from hospitals to NHSBT. An interface was required: NHSBT adopted Labgnostics⁵



Labgnostic: "A system-agnostic laboratory interoperability" solution which facilitates the electronic exchange of test requests and results among multiple diagnostic organisations'⁵

Discussion

Although implementation was not without challenges, the time savings for staff, decreasing the potential for error and improving patient safety far outweigh these

Lessons learned have been shared between NHSBT and HTL, and improvements made

Further roll outs are underway to onboard more hospitals for e-requesting and reporting of fetal *RHD* screens

NHSBT is working to extend the functionality 0-0 to RCI and H&I referrals and work with other LIMS and EPR systems

King's Mill Hospital, Royal Derby and Chesterfield, and the Manchester University NHS Foundation Trust signed up and were the first hospitals to go live, using Clinisys WinPath 5.32, Clinisys WinPath Enterprise and Epic Electronic Patient Record (EPR) respectively.

Acknowledgements

Special thanks to all staff at King's Mill Hospital, Royal Derby and Chesterfield, and the Manchester University NHS Foundation Trust, Molecular Diagnostics NHSBT, Clinical Services Product Centre NHSBT, Transfusion 2024, X-Lab, Clinisys and Epic.

Lead Author email: helen.thom@nhsbt.nhs.uk

Electronic-requesting and reporting helping to improve the quality of healthcare delivery and patient experience

References

- NICE. High-throughput non-invasive prenatal testing for fetal RHD genotype: https://www.nice.org.uk/guidance/dg25
- British Society for Haematology. Blood grouping and antibody testing in pregnancy: https://b-sn.org.uk/guidelines/guidelines/blood-grouping-and-antibody-testing-in-pregnancy
- NHSBT Molecular Diagnostics. Fetal RHD screening test: https://www.nhsbt.nhs.uk/ibgrl/services/molecular-diagnostics/fetal-rhc screen/
- National Blood Transfusion Committee and NHSBT: https://nationalbloodtransfusion.co.uk/transfusion-2024
- Sørensen A (X-Labs) NHS Blood and transplant speed foetal DNA RHD screening: https://x-labsystems.com/nhs-blood-andtransplant-speed-foetal-dna-rhd-screening/